

April 2024 Volume 261

Food and Fitness

WHAT ABOUT PLANT BASED PROTEINS?

Many Americans plan their dinner meals around their source of protein. Often times, that protein source comes from animals and plant based proteins are often forgotten about. For some reason,



INSIDE THIS ISSUE

What About Plant Based Proteins? . 1-2

Healthy Eating for Vegetarians 3

Fruit—Plum 4-5

Recipe—Upside Down Plum Yogurt Cake6-7

Brain Exercise....8

Monthly Observances......9

people often do not associate plant forms of protein as being a source of protein at all. When in fact, plant proteins can offer benefits that animal sources may be lacking such as dietary fiber. Now, this article isn't intended to push someone into changing to a vegetarian or vegan, only providing additional information on protein sources. In fact, changing to be vegan or vegetarian is very hard work. However, with the rising cost of foods, eating more plant based proteins over animal sources could help save on groceries.

What is a protein? Protein is a macronutrient and a molecule that is made up of amino acids. Proteins are needed in the body for growth and the repairing cells. For protein to work properly, it is important to have sufficient amount each day and that can be done with a wide variety of foods.



WHAT ABOUT PLANT BASED PROTEINS?

One thing to understand is the difference between animal and plant based proteins. Animal proteins are called complete proteins while plant proteins are incomplete proteins. This means that animal sources provide all the amino acid requirements an individual needs that the body does not produce. On the flip side, plant proteins, as they stand alone, will not provide all the amino acid that the body requires. This is why you will see people having red beans with rice or peanut butter with bread. When these foods are eaten together, then they well get all the required amino acids. Since we are not focusing on going fully plant based, those details are not quite as important for those who plan to go one hundred percent plant based.

Plant-based proteins are grains, soy foods, pulses, nuts and seeds, and other groups.

Grains—When it comes to grains, whole grains like whole grain bread, brown rice, quinoa, barley, and bulgar.

Soy—Soy is found in more things than people realize. Protein sources like tofu, edamame, and soy beverages.

Pulses—Pulses are the edible seeds of legumes. The most popular are pinto beans, chickpeas, kidney beans, lentils, and black beans.

Nuts and seeds—Both tree nuts and peanuts are in this group as well as seeds like pumpkin, sunflower, and hemp seeds.

Others—The last is nutritional yeast and vegetables like dark leafy greens.

At times, nutrition can become quite confusing. For instance, beans can count as a vegetable or as a source of protein. No matter the case, having a better understanding of where protein is found in plant based foods provides other options for a balanced meal.

Food	Quantity	Protein
Grains		
Cooked whole grains: barley, bulgur, brown rice	1 cup	5–8 grams
Cooked whole grains/seeds: quinoa, millet, amaranth	1 cup	8–12 grams
Whole grain bread	2 slices	5–8 grams
Soy foods		
Tofu, firm	1 cup	22 grams
Edamame	1 cup	23 grams
Soy beverage	1 cup	7–8 grams
Soy nuts	¼ cup	16 grams
Tempeh	150 grams	27 grams
Pulses		
Beans: black, kidney, pinto, chickpeas	1 cup	14–16 gram
Lentils	1 cup	18 grams
Hummus	1/3 cup	7 grams
Nuts and seeds		
Nuts: almonds, pecans, walnuts, etc.	¼ cup	6-9 grams
Seeds: pumpkin, hemp	1/4 cup	7–12 grams
Peanuts	¾ cup	10 grams
Peanut butter	2 tbsp	8 grams
Other		
Nutritional yeast (nooch)	2 tbsp	6 grams
Vegetables	½ cup	1–2 grams



healthy eating for vegetarians



10 tips for vegetarians

A vegetarian eating pattern can be a healthy option. The key is to consume a variety of foods and the right amount of foods to meet your calorie and nutrient needs.

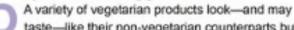
think about protein Your protein needs can easily be met by eating a variety of plant foods. Sources of protein for vegetarians include beans and peas, nuts, and soy products (such as tofu, tempeh). Lacto-ovo vegetarians also get protein from eggs and dairy foods.

bone up on sources of calcium Calcium is used for building bones and teeth. Some vegetarians consume dairy products, which are excellent sources of calcium. Other sources of calcium for vegetarians include calcium-fortified soymilk (soy beverage), tofu made with calcium sulfate, calcium-fortified breakfast cereals and orange juice, and some dark-green leafy vegetables (collard, turnip, and mustard greens; and bok choy).

make simple changes Many popular main dishes are or can be vegetariansuch as pasta primavera, pasta with marinara or pesto sauce, veggie pizza, vegetable lasagna, tofu-vegetable stir-fry, and bean burritos.

enjoy a cookout For barbecues, try veggie or soy burgers, soy hot dogs, marinated tofu or tempeh, and fruit kabobs. Grilled veggies are great, too!

include beans and peas Because of their high nutrient content, consuming beans and peas is recommended for everyone, vegetarians and non-vegetarians alike. Enjoy some vegetarian chili, three bean salad, or split pea soup. Make a hummus-



try different veggie versions

taste-like their non-vegetarian counterparts but are usually lower in saturated fat and contain no cholesterol. For breakfast, try soy-based sausage patties or links. For dinner, rather than hamburgers, try bean burgers or falafel (chickpea patties).

make some small changes at restaurants Most restaurants can make vegetarian modifications to menu items by substituting meatless sauces or nonmeat items, such as tofu and beans for

meat, and adding vegetables or pasta in place of meat. Ask about available vegetarian options.



nuts make great snacks Choose unsalted nuts as a snack and use them in salads or main dishes. Add almonds, walnuts, or pecans instead of cheese or meat to a green salad.

get your vitamin B, Vitamin B, is naturally found only in animal products. Vegetarians should choose fortified foods such as cereals or soy products, or take a vitamin B₁₂ supplement if they do not consume any animal products. Check the Nutrition Facts label for vitamin B,, in fortified products.

find a vegetarian pattern for you Go to www.dietaryguidelines.gov and check appendices 8 and 9 of the Dietary Guidelines for Americans, 2010 for vegetarian adaptations of the USDA food patterns at 12 calorie levels.



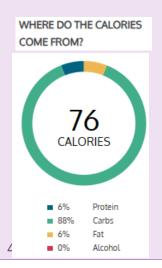
filled pita sandwich.











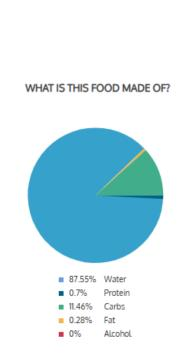
FRUIT-PLUM

The plum is a stone because it contains a pit. It is similar to peaches, nectarines, apricots, and cherries. Plums grow on trees that produce white flowers in the spring. Once the flowers are pollinated, the plums can start to grow. The plums can be picked in the later summer months. Often plums are purple but they can also be red, yellow, green, and black. California and Washington state are the two leading places plums are grown in the United States.

Plums are a sweet fruit with a smooth skin. Plums are eaten fresh, used in salads, and for desserts. Plums are often dried and sold as prunes or juiced.

Plums are often used for constipation. Fresh, dried, or juice all can do the trick. The plum contains sorbitol that acts like a natural laxative.

For nutrition, plums contain potassium, copper, vitamin C, vitamin K and dietary fiber. Plums contain antioxidants and phytochemicals.



Minerals		
= missing data		%DV
Weight	165g	
Calcium	9.9mg	1%
Iron, Fe	0.28mg	2%
Potassium, K	259.1mg	6%
Magnesium	11.5mg	3%
Phosphorus, P	26.4mg	2%
Sodium	0mg	0%
Zinc, Zn	0.17mg	2%
Copper, Cu	0.09mg	10%
Manganese	0.09mg	4%
Selenium, Se	0mcg	0%
Fluoride, F	3.3mcg	0%

NUTRITION FACTS



Plums

Plums Raw

Serving Size:

1 x 1 cup, sliced (165g)

Nutrition Facts

Serving Size 1 cup, sliced (165g)

76 **Calories**

	, ,
	% Daily Value *
Total Fat 0.46g	1%
Saturated Fat 0.03g	0%
Trans Fat 0g	
Cholesterol 0mg	0%
Sodium 0mg	0%
Total Carbohydrate 18.8g	7%
Dietary Fiber 2.3g	8%
Total Sugars 16.4g	33%
Includes g Added Sugars	-%
Protein 1.2g	2%
Vitamin C 15.7mg	17%
Vitamin D 0mcg	0%
Iron 0.28mg	2%
Calcium 9.9mg	196
Potassium 259.1mg	6%
Phosphorus 26.4mg	2%

*The % Daily Value (DV) tells you how much a nutrient in a serving of food contributes to a daily diet. 2,000 calories a day is used for general nutrition advice.

Vitamins		
= missing data		%DV
Weight	165g	
Vitamin A, RAE	28.1mcg	3%
Vitamin C	15.7mg	17%
Thiamin (B1)	0.05mg	4%
Riboflavin (B2)	0.04mg	3%
Niacin (B3)	0.69mg	4%
Vitamin B5 (PA)	0.22mg	4%
Vitamin B6	0.05mg	3%
Biotin	mcg	
Folate (B9)	8.3mcg	2%
Folic acid	0mcg	0%
Food Folate	8.3mcg	2%
Folate DFE	8.3mcg	2%
Choline	3.1mg	1%
Vitamin B12	0mcg	0%
Retinol	0mcg	
Carotene, beta	313.5mcg	3%
Carotene, alpha	0mcg	0%
Cryptoxanthin, beta	57.8mcg	0%
Vitamin A, IU	569.3IU	
Lycopene	0mcg	
Lut + Zeaxanthin	120.5mcg	
Vitamin E	0.43mg	3%
Vitamin D	0mcg	0%
Vitamin D2	mcg	
Vitamin D3	mcg	
Vitamin D (IU)	OIU	0%
Vitamin K	10.6mcg	9%

RECIPE—UPSIDE DOWN PLUM YOGURT CAKE

Ingredients

For the cake:

- 1/2 cup plain or Greek yogurt
- 1 cup granulated sugar
- 3 large eggs
- 1 tsp vanilla
- 2 tsps. Baking powder
- 1/2 tsp salt
- 1 1/2 cup all-purpose flour
- 1/2 cup canola oil

For the plum topping:

- 3 Tbsps. butter
- 1/2 cup light brown sugar
- 1/4 tsp ground cinnamon
- 1 tsp milk



Recipe Received and Adapted From: <u>Upside Down Plum Cake - The Café</u> Sucre Farine (thecafesucrefarine.com)

Instructions

For the Prep

- 1. Preheat the oven to 350°F.
- 2. Spray a 9-inch round cake pan (with at least 2-inch tall sides) with baking spray. Line bottom of the pan with parchment paper and spray parchment paper lightly. Set aside.

RECIPE—UPSIDE DOWN PLUM YOGURT CAKE

For the plum topping

- 1. Place the butter in a medium-size microwave-safe bowl or cup. Cover with a slightly damp paper towel and cook for 30-45 seconds or until melted. Add the brown sugar and cinnamon and stir until well combined.
- 2. Microwave for another 30 seconds then add the milk or cream and stir well. Pour the mixture into the prepared cake pan, spreading to cover the bottom of the pan.
- 3. Slice the plums in half and twist to separate. You might need a small sharp knife to remove the stone. Slice each half into thin, ½-½-inch slices.
- 4. Working from the center of the pan in, place the plum wedges (slightly overlapping) in a circular pattern over the brown sugar mixture. You could also randomly cover the bottom of the pan with the plums. Just make sure all of the caramel is covered.

For the cake

- 1. In a large bowl, combine the yogurt, sugar, eggs and vanilla, stirring until well blended. Add the baking powder and salt. Stir well to combine. Add the all-purpose flour. Stir to combine.
- 2. Add the oil and stir well. At first, it may seem to separate, but keep stirring till nice and smooth.
- 3. Pour the batter into prepared pan. Bake for 35-40 minutes, until the cake feels springy to the touch in the center and a toothpick or cake tester inserted into the center comes out clean. Cover loosely with foil if getting too brown near the end and cake is still not done. The best way to test if a cake is done is to use an instant thermometer. The internal temp should be 205-210°F.
- 4. Cool for 10 minutes in the pan, then invert the pan onto a plate or platter. Give the pan a firm little shake. You should hear the cake drop onto the plate. Slowly and carefully lift the pan off of the cake.
- 5. This part is optional but I like to do it. Use a pastry brush to brush any extra sauce that's left in the pan (or that drips down the sides of the cake) around the edges of the cake. Serve warm or at room temperature with a dollop of whipped cream, if desired.

BRAIN EXERCISE

DON'T JUST EXERCISE YOUR BODY, WORKOUT YOUR BRAIN!

Golden Age Movie Actresses

R Ο М D OН Υ S Υ Х R O N М Ν O D F U Α R В D В В Α S F Ρ В Х F Н 7 R Х R G 7 E C М U F Τ F Т F В R N O F R м D F ı Υ O F F N М F F Q N Α G G F Ν W Ζ Т Α Υ C Κ Μ Ζ

BALL
BARBARA
BETTE
CAROLE
CLAUDETTE
COLBERT
DAVIS
DAY
DORIS
DOROTHY

GINGER
HARLOW
HAYWORTH
JANE
JEAN
LAMOUR
LEIGH
LOMBARD
LOY

MAE
MARILYN
MONROE
MYRNA
RITA
ROGERS
STANWYCK
VIVIEN
WEST
WYMAN

LUCILLE

April 2024

Sun	Mon	Tue	Wed	Thu	Fri	Sat
	1 April Fool's Day	2 National PB&J Day	3 National Walking Day	4 Tell a Lie Day	5 Deep Dish Pizza Day	6 Sorry Charlie Day
7 Caramel Popcorn Day	8 Draw a Picture of a Bird Day	9 Name Yourself Day	10 Golfer's Day/ Sibling Day	11 National Pet Day	12 Grilled Cheese Sandwich Day	13 Scrabble Day
14 National Pecan Day	15 World Art Day	16 Mushroom Day	17 National Cheeseball Day	18 National High Five Day	19 National Garlic Day	20 Volunteer Recogni- tion Day
21 Kindergar- ten Day	22 Earth Day	23 National Picnic Day	24 Adminis- trative Profession- als Day	25 National DNA Day	26 National Pretzel Day	27 National Prime Rib Day
28 Interna- tional Astronomy Day	29 Interna- tional Dance Day	30 National Raisin Day				

Monthly Observances

- Global Astronomy Month
- International Guitar Month
- Keep America Beautiful Month
- Lawn and Garden Month
- National Card and Letter Wring Month

- National Frog Month
- National Humor Month
- Nation Kite Month
- National Pecan Month
- National Poetry Month
- National Welding Month





Kathrine J. Clark, MS, RD, LD

Nutrition Consultant
1 John Marshall Drive
Huntington, WV 25575
Kathrine.J.Clark@wv.gov
(681) 344-1679



Golden Age Movie Actresses SOLUTION

